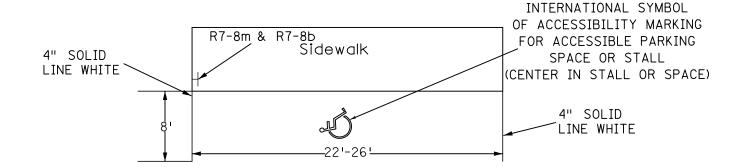
## ON STREET ACCESSIBLE PARKING



DESIGNER'S NOTES:

REFER TO TABLE A FOR STANDARDS ON THE MINIMUM REQUIRED NUMBER OF ACCESSIBLE PARKING SPACES OR STALLS RELATIVE TO THE TOTAL NUMBER OF PROVIDED AUTOMOBILE PARKING SPACES OR STALLS.

IF STALL IS THE FIRST OR LAST STALL, LENGTH MAY BE REDUCED TO 20'.

SIDEWALK ADJACENT TO ACCESSIBLE STALL SHALL BE CLEAR OF ALL OBSTRUCTIONS.

THERE MUST BE A SIGN POSTED SO THAT IT IS VISIBLE FROM WITHIN THE VEHICLE.

DESIGNATED SPACES TO BE ON AN ACCESSIBLE ROUTE LOCATED AS NEAR AS POSSIBLE TO AN ACCESSIBLE ENTRANCE.

EACH SPACE TO HAVE A SIGN WITH THE INTERNATIONAL SYMBOL OF ACCESSIBILITY, INDICATING THAT A PERMIT IS REQUIRED AND NOTIFICATION OF A \$200 MAXIMUM FINE FOR VIOLATION.

TABLE A						
TOTAL NUMBER OF PARKING SPACES OR STALLS	MINIMUM NUMBER OF ACCESSIBLE PARKING SPACES OR STALLS					
1 - 25	1					
26 - 50	2					
51 - 75	3					
76 - 100	4					
101 - 150	5					
151 - 200	6					
201 - 300	7					
301 - 400	8					
401 - 500	9					
501 - 1000	2 PERCENT OF TOTAL					
GREATER THAN 1000	20 PLUS 1 FOR EACH 100 OR FRACTION THEREOF OVER 1000					

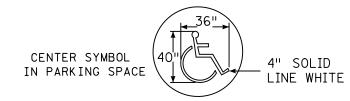


R7-8m

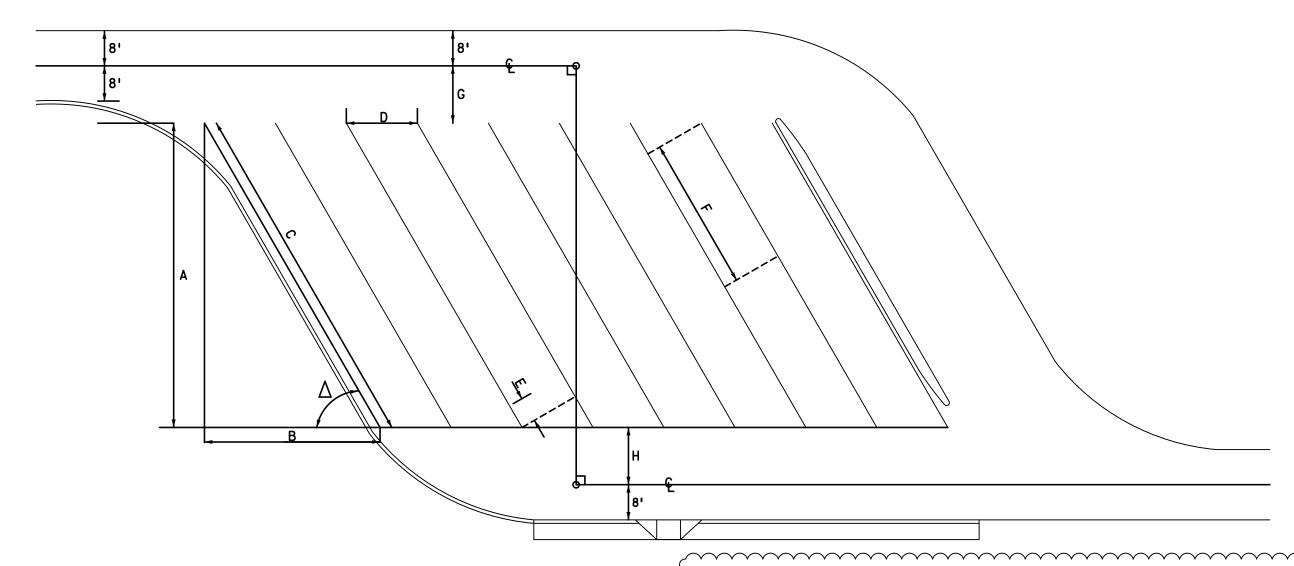


R7-8m

R7-8b



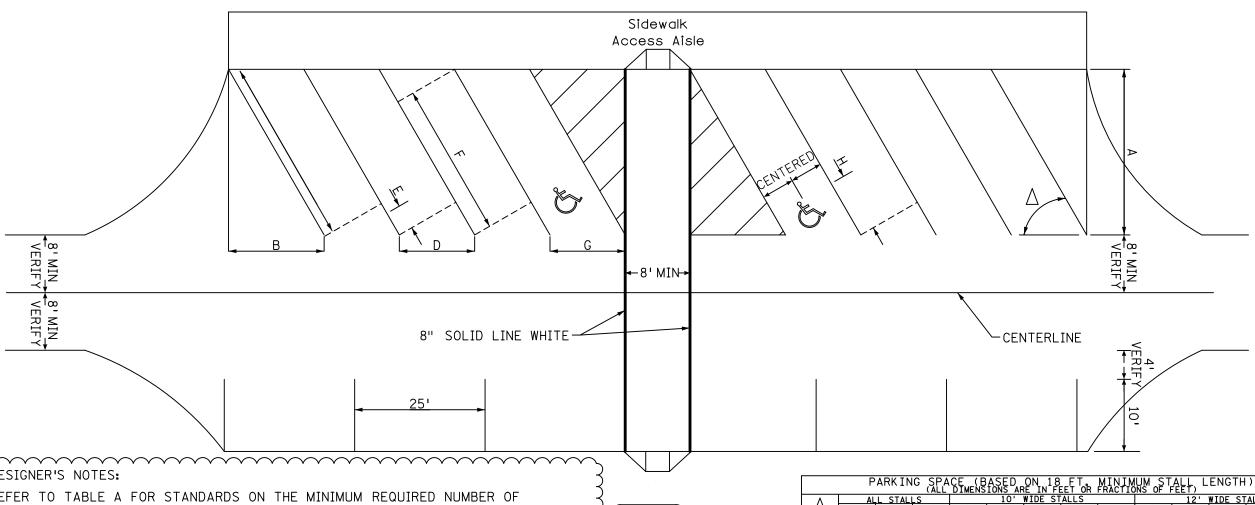
# TRUCK PARKING STALL



Parking Space data (based on 14ft x 75ft minimum stall length)									
(ALL DIMENSIONS ARE IN FEET OR FRACTIONS OF FEET)									
Δ	Α	В	С	D	E	F	G	H	<b>ૄ</b> − <b>ૄ</b>
30°	50.00	86.60	100.00	28.00	24.25	75.75	14.00	15.00	79.00
35°	55.00	78.55	95.89	24.41	20.00	75.90	19.00	18.00	92.00
40°	59.00	70.31	91.79	21.78	16.69	75.10	26.00	21.00	106.00
45°	63.00	63.00	89.10	19.80	14.00	75.10	32.00	25.00	120.00
50	67.00	56.22	87.46	18.28	11.75	75.72	40.00	28.00	135.00
55	70.00	49.01	85.45	17.09	9.80	75.65	46.00	31.00	147.00
60	72.00	41.57	93.14	16.71	8.08	75.06	54.00	34.00	160.00

### DESIGNER'S NOTES:

WHEN THE PARKING AREA IS LOCATED ON A CURVE, THE DIMENSIONS FOR THE PARKING SPACES SHOULD BE ADJUSTED (FANNED) TO COMPENSATE FOR CURVATURE. AN ISLAND UP TO 14FT WIDE MAY BE INCLUDED BETWEEN EVERY TEN STALLS IN THE PARKING AREA. THE LOCATION OF THE PEDESTRIAN CURB RAMP FOR THE ACCESSIBLE WILL DEPEND ON THE SITE DEVELOPMENT AND LANDING LOCATION. THE NEED FOR 15OFT PARKING STALLS SHOULD BE STUDIED ON A CASE BY CASE BASIS AND ADDITIONAL PARKING PROVIDED FOR AS MANY AS REQUIRED.



#### DESIGNER'S NOTES:

REFER TO TABLE A FOR STANDARDS ON THE MINIMUM REQUIRED NUMBER OF ACCESSIBLE PARKING SPACES OR STALLS RELATIVE TO THE TOTAL NUMBER OF PROVIDED AUTOMOBILE PARKING SPACES OR STALLS.

- ONE IN EVERY EIGHT ACCESSIBLE SPACES, BUT NOT LESS THAN ONE, SHALL BE SERVED BY AN ACCESS AISLE 96 IN WIDE AND SHALL BE DESIGNATED "VAN ACCESSIBLE."
- THERE MUST BE A SIGN POSTED SO THAT IT IS VISIBLE FROM WITHIN THE VEHICLE.
- EACH DESIGNATED SPACE MUST BE 8'WIDE WITH AN ADJACENT 5'WIDE ACCESS AISLE.
- VAN ACCESSIBLE SPACE MUST HAVE AN ADJACENT 8'WIDE ACCESS AISLE.
- VAN ACCESSIBLE SPACE MUST HAVE A SIGN INDICATING "VAN ACCESSIBLE"
- DESIGNATED SPACES TO BE ON AN ACCESSIBLE ROUTE LOCATED AS NEAR AS POSSIBLE TO AN ACCESSIBLE ENTRANCE.
- EACH SPACE TO HAVE A SIGN WITH THE INTERNATIONAL SYMBOL OF ACCESSIBILITY, INDICATING THAT A PERMIT IS REQUIRED AND NOTIFICATION OF A \$200 MAXIMUM FINE FOR VIOLATION.
- TWO ACCESSIBLE PARKING SPACES MAY SHARE A COMMON ACCESS AISLE.



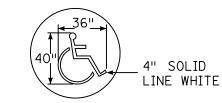
R7-8m

ACCESSIBLE

R7-8b



INTERNATIONAL SYMBOL OF ACCESSIBILITY MARKING FOR ACCESSIBLE PARKING SPACE OR STALL



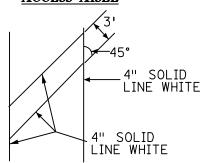
### TYPICAL MARKINGS FOR ACCESS AISLE

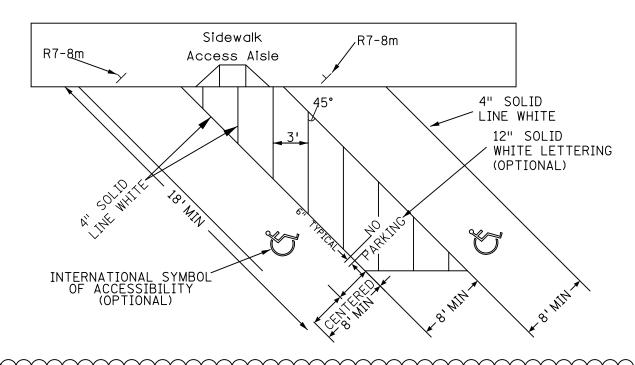
 15.40
 26.86

 14.70
 25.64
 12.21
 7.00
 18.64
 12.21
 7.00

 12.70
 25.40

 12.12
 24.25
 11.55
 5.77
 18.48
 11.55
 5.77





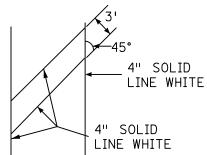
#### DESIGNER'S NOTES:

REFER TO TABLE A FOR STANDARDS ON THE MINIMUM REQUIRED NUMBER OF ACCESSIBLE PARKING SPACES OR STALLS RELATIVE TO THE TOTAL NUMBER OF PROVIDED AUTOMOBILE PARKING SPACES OR STALLS.

- ONE IN EVERY EIGHT ACCESSIBLE SPACES, BUT NOT LESS THAN ONE, SHALL BE SERVED BY AN ACCESS AISLE 96 IN WIDE AND SHALL BE DESIGNATED "VAN ACCESSIBLE."
- THERE MUST BE A SIGN POSTED SO THAT IT IS VISIBLE FROM WITHIN THE VEHICLE.
- EACH DESIGNATED SPACE MUST BE 8'WIDE WITH AN ADJACENT 5'WIDE ACCESS AISLE.
- VAN ACCESSIBLE SPACE MUST HAVE AN ADJACENT 8'WIDE ACCESS AISLE.
- VAN ACCESSIBLE SPACE MUST HAVE A SIGN INDICATING "VAN ACCESSIBLE"
- DESIGNATED SPACES TO BE ON AN ACCESSIBLE ROUTE LOCATED AS NEAR AS POSSIBLE TO AN ACCESSIBLE ENTRANCE.
- EACH SPACE TO HAVE A SIGN WITH THE INTERNATIONAL SYMBOL OF ACCESSIBILITY, INDICATING THAT A PERMIT IS REQUIRED AND NOTIFICATION OF A \$200 MAXIMUM FINE FOR VIOLATION.
- TWO ACCESSIBLE PARKING SPACES MAY SHARE A COMMON ACCESS AISLE.

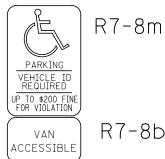
TABLE A						
MINIMUM NUMBER OF ACCESSIBLE PARKING SPACES						
1						
2						
3						
4						
5						
6						
4% of total						

### TYPICAL MARKINGS FOR ACCESS AISLE



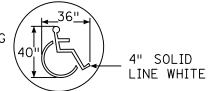


R7-8m



R7-8b

INTERNATIONAL SYMBOL OF ACCESSIBILITY MARKING FOR ACCESSIBLE PARKING SPACE OR STALL



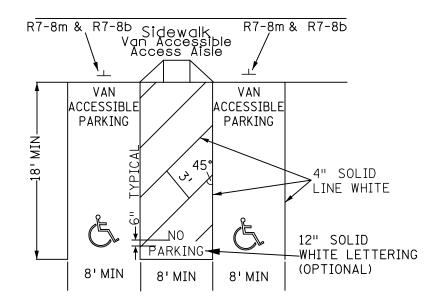
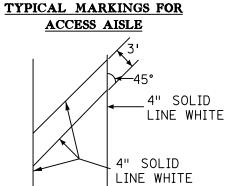


TABLE A						
TOTAL NUMBER OF MARKED OR METERED PARKING SPACES ON THE BLOCK PERIMETER	MINIMUM NUMBER OF ACCESSIBLE PARKING SPACES					
1 - 25	1					
26 - 50	2					
51 - 75	3					
76 - 100	4					
101 - 150	5					
151 - 200	6					
201 and over	4% of total					



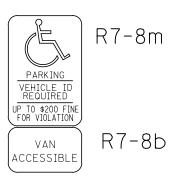
#### DESIGNER'S NOTES:

REFER TO TABLE A FOR STANDARDS ON THE MINIMUM REQUIRED NUMBER OF ACCESSIBLE PARKING SPACES OR STALLS RELATIVE TO THE TOTAL NUMBER OF PROVIDED AUTOMOBILE PARKING SPACES OR STALLS.

- ONE IN EVERY EIGHT ACCESSIBLE SPACES, BUT NOT LESS THAN ONE, SHALL BE SERVED BY AN ACCESS AISLE 96 IN WIDE AND SHALL BE DESIGNATED "VAN ACCESSIBLE."
- THERE MUST BE A SIGN POSTED SO THAT IT IS VISIBLE FROM WITHIN THE VEHICLE.
- EACH DESIGNATED SPACE MUST BE 8'WIDE WITH AN ADJACENT 5'WIDE ACCESS AISLE.
- VAN ACCESSIBLE SPACE MUST HAVE AN ADJACENT 8'WIDE ACCESS AISLE.
- VAN ACCESSIBLE SPACE MUST HAVE A SIGN INDICATING "VAN ACCESSIBLE"
- DESIGNATED SPACES TO BE ON AN ACCESSIBLE ROUTE LOCATED AS NEAR AS POSSIBLE TO AN ACCESSIBLE ENTRANCE.
- EACH SPACE TO HAVE A SIGN WITH THE INTERNATIONAL SYMBOL OF ACCESSIBILITY, INDICATING THAT A PERMIT IS REQUIRED AND NOTIFICATION OF A \$200 MAXIMUM FINE FOR VIOLATION.
- TWO ACCESSIBLE PARKING SPACES MAY SHARE A COMMON ACCESS AISLE.



R7-8m



CENTER SYMBOL A" SOLID LINE WHITE

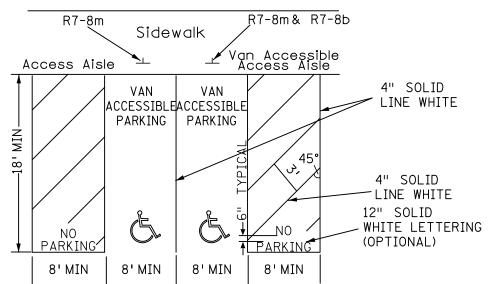
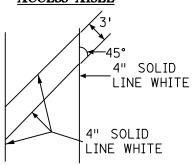


TABLE A						
TOTAL NUMBER OF MARKED OR METERED PARKING SPACES ON THE BLOCK PERIMETER	MINIMUM NUMBER OF ACCESSIBLE PARKING SPACES					
1 - 25	1					
26 - 50	2					
51 - 75	3					
76 - 100	4					
101 - 150	5					
151 - 200	6					
201 and over	4% of total					

# TYPICAL MARKINGS FOR ACCESS AISLE



#### DESIGNER'S NOTES:

REFER TO TABLE A FOR STANDARDS ON THE MINIMUM REQUIRED NUMBER OF ACCESSIBLE PARKING SPACES OR STALLS RELATIVE TO THE TOTAL NUMBER OF PROVIDED AUTOMOBILE PARKING SPACES OR STALLS.

- ONE IN EVERY EIGHT ACCESSIBLE SPACES, BUT NOT LESS THAN ONE, SHALL BE SERVED BY AN ACCESS AISLE 96 IN WIDE AND SHALL BE DESIGNATED "VAN ACCESSIBLE."
- THERE MUST BE A SIGN POSTED SO THAT IT IS VISIBLE FROM WITHIN THE VEHICLE.
- EACH DESIGNATED SPACE MUST BE 8'WIDE WITH AN ADJACENT 5'WIDE ACCESS AISLE.
- VAN ACCESSIBLE SPACE MUST HAVE AN ADJACENT 8'WIDE ACCESS AISLE.
- VAN ACCESSIBLE SPACE MUST HAVE A SIGN INDICATING "VAN ACCESSIBLE"
- DESIGNATED SPACES TO BE ON AN ACCESSIBLE ROUTE LOCATED AS NEAR AS POSSIBLE TO AN ACCESSIBLE ENTRANCE.
- EACH SPACE TO HAVE A SIGN WITH THE INTERNATIONAL SYMBOL OF ACCESSIBILITY, INDICATING THAT A PERMIT IS REQUIRED AND NOTIFICATION OF A \$200 MAXIMUM FINE FOR VIOLATION.
- TWO ACCESSIBLE PARKING SPACES MAY SHARE A COMMON ACCESS AISLE.



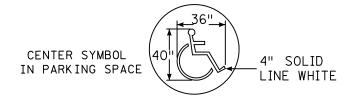
R7-8m



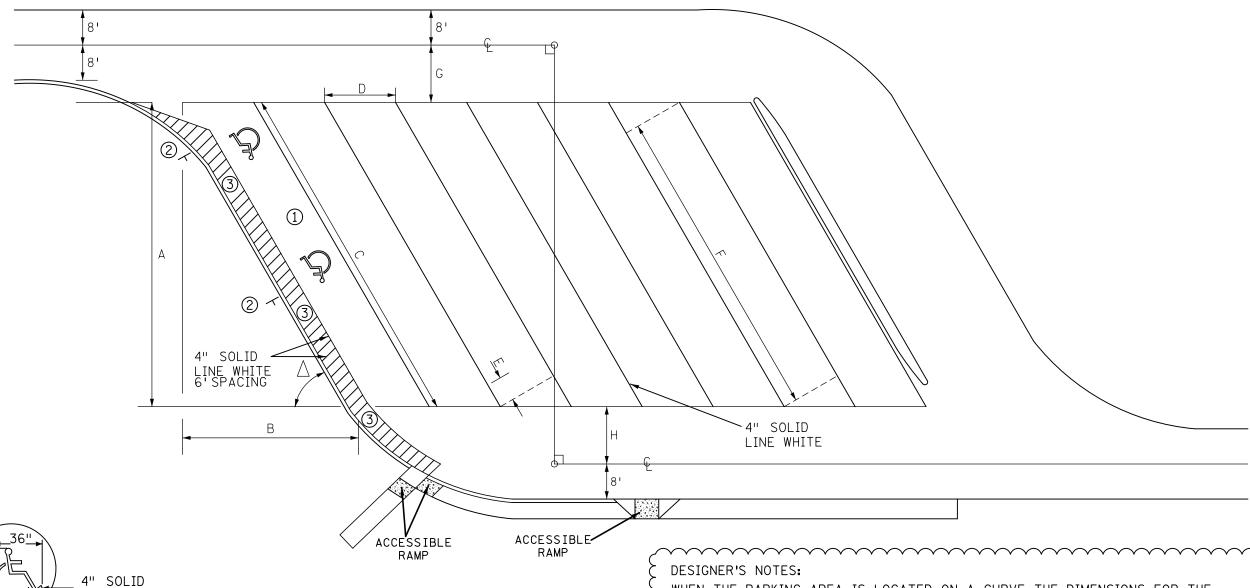
R7-8m

VAN ACCESSIBLE R

R7-8b



# ACCESSIBLE TRUCK PARKING STALL



INTERNATIONAL SYMBOL OF ACCESSIBILITY MARKING FOR ACCESSIBLE PARKING SPACE OR STALL



R7-8m

LINE WHITE

	Parking Space data (based on 14ft x 75ft minimum stall length) (ALL DIMENSIONS ARE IN FEET OR FRACTIONS OF FEET)								
Δ	Α	В	С	D	E	F	G	Н	<b>ૄ</b> −€
30°	50.00	86.60	100.00	28.00	24.25	75.75	14.00	15.00	79.00
35°	55.00	78.55	95.89	24.41	20.00	75.90	19.00	18.00	92.00
40°	59.00	70.31	91.79	21.78	16.69	75.10	26.00	21.00	106.00
45°	63.00	63.00	89.10	19.80	14.00	75.10	32.00	25.00	120.00
50°	67.00	56.22	87.46	18.28	11.75	75.72	40.00	28.00	135.00
55°	70.00	49.01	85.45	17.09	9.80	75.65	46.00	31.00	147.00
60°	72.00	41.57	93.14	16.71	8.08	75.06	54.00	34.00	160.00

WHEN THE PARKING AREA IS LOCATED ON A CURVE, THE DIMENSIONS FOR THE PARKING SPACES SHOULD BE ADJUSTED (FANNED) TO COMPENSATE FOR CURVATURE.

AN ISLAND UP TO 14FT WIDE MAY BE INCLUDED BETWEEN EVERY TEN STALLS IN THE PARKING AREA.

LOCATION OF THE PEDESTRIAN CURB RAMP FOR THE ACCESSIBLE WILL DEPEND ON THE SITE DEVELOPMENT AND LANDING LOCATION.

THE NEED FOR 150FT PARKING STALLS SHOULD BE STUDIED ON A CASE BY CASE BASIS AND ADDITIONAL PARKING PROVIDED FOR AS MANY AS REQUIRED.

- ① ACCESSIBLE OVERSIZED VEHICLE PARKING STALL 20FT WIDE TRUCK STALL INCLUDES 8FT WIDE STRIPED ACCESS AISLE AND 2 ACCESSIBLE PARKING SPACE PAVEMENT MESSAGES.
- 2 R7-8M ACCESSIBLE PARKING SIGN, SHOWN FOR REFERENCE ONLY SEE SIGNING PLAN FOR SIGN PLACEMENT.

\_\_\_\_\_

(3) "NO PARKING" PAVEMENT MESSAGE.