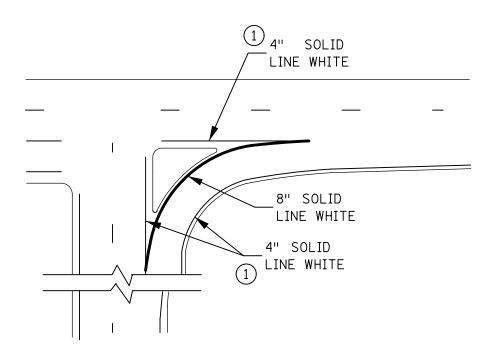
FREE RIGHT MERGE/YIELD CONDITION



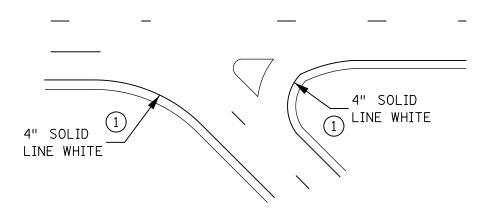
DESIGNER'S NOTES:

1 USE 6" EDGE LINES ON 2-LANE 2-WAY RURAL TYPE ROADWAYS WITH OUT SHOULDER RUMBLES.

PUBLISHED BY OTE: 20 NOV 2015

MODIFIED:

FREE RIGHT STOP CONDITION



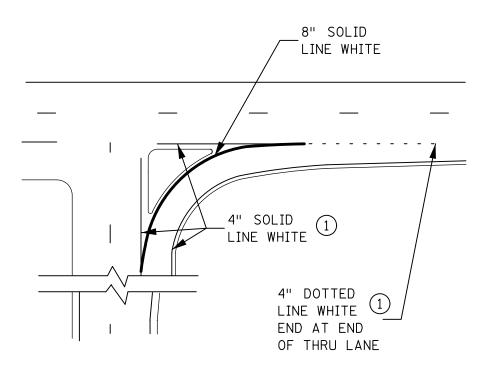
DESIGNER'S NOTES:

1 USE 6" EDGE LINES ON 2-LANE 2-WAY RURAL TYPE ROADWAYS WITH OUT SHOULDER RUMBLES.

PUBLISHED BY OTE: 20 NOV 2015

MODIFIED:

FREE RIGHT ACCELERATION LANE CONDITION



DESIGNER'S NOTES:

1) USE 6" EDGE LINES ON 2-LANE 2-WAY RURAL TYPE-ROADWAYS WITH OUT SHOULDER RUMBLES.

PUBLISHED BY OTE: 20 NOV 2015

MODIFIED: